Integrated Pest Management in Multifamily Housing: Rodents and Spiders





Retirement Housing Foundation IPM Training Part 2.

October 22, 2020
Susannah Reese, StopPests in Housing
sck27@cornell.edu
Karey Windbiel-Rojas, UC Statewide IPM Program
kwindbiel@ucanr.edu



1

1

Developed and sponsored by





















The Northeastern IPM Center receives support from the U.S. Department of Housing and Urban Development's Office of Healthy
Homes and Lead Hazard Control through USDA-NIFA to facilitate this program.

Products appear in this presentation for illustrative purposes and are not meant as an endorsement.

2

What all pests need

- Food
- Water
- Shelter



3

3

What is IPM?



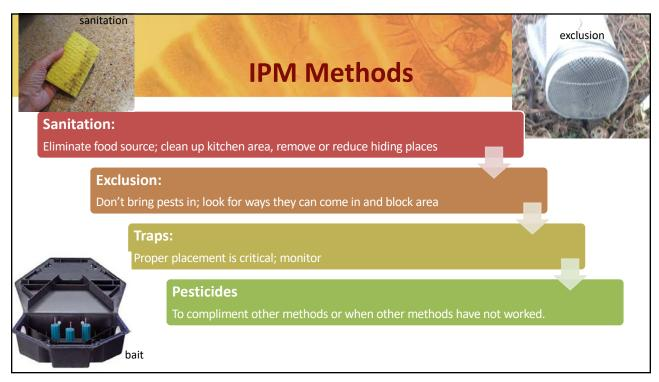
INTEGRATED: USES MULTIPLE APPROACHES THAT WORK TOGETHER

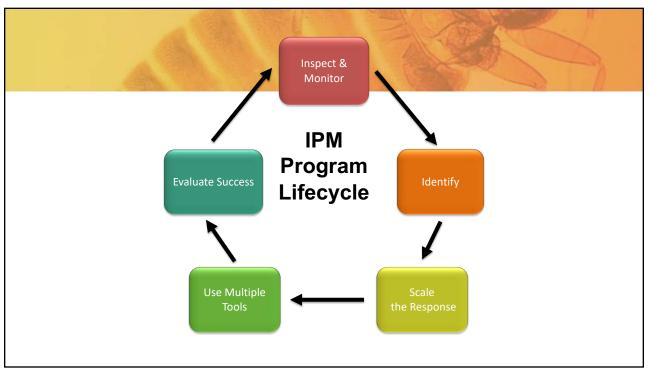



PEST: WHAT THE MULTIPLE APPROACHES WORK TO FIGHT



MANAGEMENT: USE OF THE
MOST ECONOMICAL MEANS WITH
THE LEAST POSSIBLE RISK TO
PEOPLE, PROPERTY, AND THE
ENVIRONMENT







Polls 1 and 2

How often do you see mice in the buildings and developments where you work?

How often do you see rats in and around the buildings and developments where you work?

Rodents Outline: What rodents are **Young Rat** What they eat Where they live large large How to think like a rodent HEAD **FEET** Prevention and control 1/4" 3/4" small small Also known as... **House Mouse** ratónes y ratas

Rodents Violate Housing Programs and Codes

HQS, UPCS: Health & Safety violations

- ➤ Infestation of rats, mice, or vermin
 - –Droppings or chewable holes
 - -One or more live rats or mice
 - -Other insects or vermin observed



10

Rodents are Health Hazards

Rodents and their waste:

- Cause or aggravate asthma and allergies
- Can carry infectious diseases
- Bite
- Contaminate and damage food & property
- Chew wires & create fire hazards



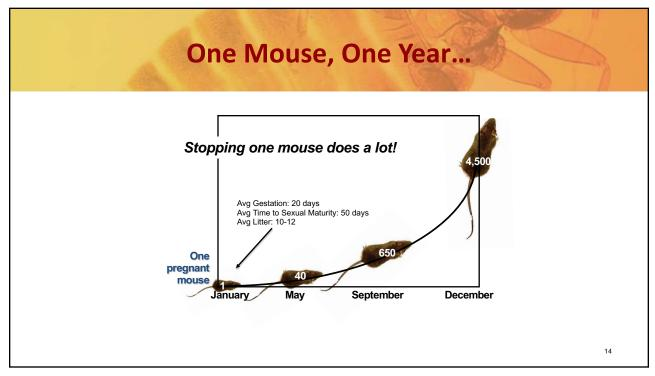


11

11







Rats & Mice Rodents, but Different

Rats

- · Mostly outdoors
- Cautious (paranoid)
- Food: 0.5–2.5 oz daily
- Drink 1 ounce of water daily
- Entry size: ½"-1" gap (quarter)
- Travel up to 450 feet from their burrow

Mice


- Mostly indoors
- Curious/cautious
- Food: 0.1 oz daily
- Rarely drink
- Entry size: ¼-½" gap (dime)
- Travel 10-30 feet from their nest



15

15

Rodents commonly found in homes Norway rat Deer mouse House mouse



Woodrat or "pack rats"

- Relatively large ears
- Furred tails
- Habit of gathering items for their nests.
- Some drop what they have for shiny objects.









White-throated woodrat



Bushy-tailed woodrat

Droppings: Norway vs Roof vs Wood rats

- Can be similar widths and lengths
- Norway droppings are generally larger
- Roof rat-pointed ends
- · Norway rat-rounded
- Wood rat droppings can vary but more tear drop shaped







Norway rat

Roof rat

Wood rat


19

Sightings Noise Gnaw marks Holes Nests Rat burrows Sightong Rodents Droppings Dog or cat alerts Rub marks Indicator pests Smell









Got Rodents? Now What?

- No single answer
- Use the IPM log
- Use solutions that provide:
 - –Most effective prevention and control
 - Compatibility with people, pets, and other control measures

25

25

Everyone should report sightings

- Identify:
 - Rat or Mouse
- Location & Date
- How Many
- Obvious food source
- Note Action Taken
- ➤ Follow-up



26

Staff and PMP: Inspect and find out where they are getting in

- Outside: utilities, pipes, doors
- Inside: appliances, heaters, corners, closets & basement
- Where have you seen them?
 - Mice rarely travel more than 10 feet from their nest for food



27

27





Does Anyone Check Under the Hood?

Abundant mouse feces below the stove burner plate

This volatilizes into the air when the stove heats up





30






Infested Stoves: Replace or Clean Out? Clean out? (PMP or staff) • Surround the stove with a ring of sticky traps • Remove the sides of stoves that need to be cleaned • Mice are caught on sticky traps as they run out Ring of glue boards

Stuff it

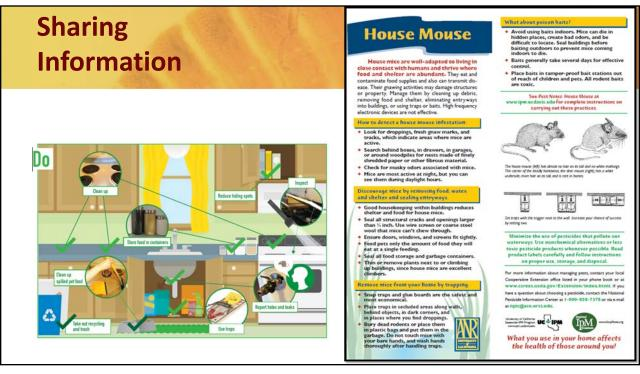
Seal it

Check it often

Start on the outside of the building and work in (opposite for rats, don't trap them in!)
Use appropriate materials
No spray foam



Resident's Role Clean up spilled food right away Wash dishes and cooking utensils soon after use Keep outside cooking areas/grills clean No pet-food or water bowls out overnight Thick plastic or metal garbage can with a tight lid Keep compost bins away





Landscaping





- Monitor for rat burrows
- Report problems
- Plant choice



Shapes rats avoid

- ✓ Doesn't offer coverage for rodent travel and burrowing
- ✓ Never touching the building

39

39

Traps

- Effective and reusable
- · Leave unset until bait is eaten
- More ARE better
- Check often
- Placement is key
 - Place the trap against the wall where rodents travel.
 - The bait side of the trap should touch the wall.



Trap set correctly so it snaps toward the wall

40

About Glue Boards...



 May catch an occasional rat but they won't "stick" around.



- Mostly catch juvenile mice
- Tells us nest is close by
- How will your resident cope?

41

41

About Ultrasonic Repellants...

• Just don't.



Targeted Chemical Use with Rodenticides

- The label is the law
- PMP ONLY
- Most require tamper-resistant stations
- Bait station should be:
 - ✓ Secured
 - ✓ Locked
 - ✓ Labeled
- Rodents nesting inside? PMP could use traps in box

Opened bait station (only PMPs should open bait stations)



43

43

Do bait boxes work? Not if the rodents are already inside the building

Do bait boxes work?



Not if they're never serviced

45

45

CDC Recommendations for Cleaning Mouse Urine and Droppings

- Trap rodents one week and exclude
- Ventilate (open doors and windows)
- Don't stir up by vacuuming or sweeping
- Wear an N-95 mask and latex gloves
- Spray the nest, urine, and droppings with disinfectant or a mixture of bleach and water, let soak 5 min or follow label
- Use a paper towel to pick up the urine and droppings
- Dispose of waste in sealed bag



A Review: Effective IPM Tools

- Sanitation:
 - Eliminate food source/eliminate rodents
- Exclusion:
 - As important as sanitation
- Traps:
 - Proper placement is critical
- Rodenticides:
 - Last resort, not highly effective without sanitation and exclusion, PMP only

47

Spiders!



Wolf spiders are large, common, but harmless to humans

Jumping spider eating a fly

Spiders

Western black widow, Latrodectus hesperus

- Common in California homes and landscapes
- Bites are rare
- Venom contains a neurotoxin
 - Symptoms: muscle spasms, profuse sweating, cramping
- Sexual dimorphism



Immature (Photo by Rick S. Vetter)



Male (Photo by Rick S. Vetter)



Female

49

Spiders

Brown widow, Latrodectus geometricus

- Newer to California, mostly in Southern CA homes and landscapes
- Venom is less toxic than black widow



Mature female (Photo by Rick S. Vetter)

Feature	Brown widow	Black widow (immature)
Black spots on lateral abdominal stripes	large, squarish	small, elliptical
Hourglass	bottom half larger	top half larger
	rough margins	crisp, straight margins
White markings on front of abdomen	not continuous	continuous

Spiders





Sac spider, *Cheiracanthium* sp. Common in the household

Painful bite (like a bee sting)

51

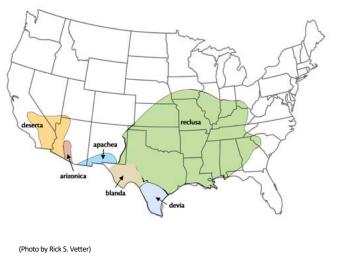
52

Spiders

Brown recluse and other recluse spiders, Loxosceles spp.


- Brown recluse DOES NOT occur California
- Bites are rare






(Filoto







Poll #3

Will the information you got from this training improve how you deal with spiders or rodents at work?

Contact us!

Susannah Reese

Stoppests@cornell.edu (607) 254-8990 StopPests.org



Karey Windbiel-Rojas

Associate Director for Urban & Community IPM/ Area IPM Advisor

UC♠NR: Integrated Pest Management

(530) 750-1241

kwindbiel@ucanr.edu http://ipm.ucanr.edu/

